

KINAX N702-SSI Absolute inclination transmitter

For robust industrial applications

The KINAX N702-SSI is a robust absolute inclination transmitter. Thanks to its high mechanical strength and the compact design it is particularly suitable for use in industrial applications. It detects tilt and angular positions and provides them via SSI.

The very simple assembly by the synchro flange or mounting plate, the sensor connection via M12x1/8 poles, the free on-site parameterization and the digital SSI-Businterface offers maximum installation flexibility.



Your benefits

TOP QUALITY TESTED

- · Compact industrial housing
- Splash and dust proof housing IP66
- Contact arm measuring principle
- Digital SSI Businterface

ACCURATE, SAFE, MAINTENANCE FREE

- High degree of absolute measuring accuracy (±0.2°)
- Resistant against high mechanical strains thanks to robust design and high quality materials
- Secure electrical connection through sensor connector M12x1

SIMPLE AND QUICK COMMISSIONING

- Standard synchro flange or mounting plate
- No shaft adaptation necessary
- 3-wire connection with sensor connector M12x1 / 8 poles
- Auto-configuration of the network
- Free on-site parameterization

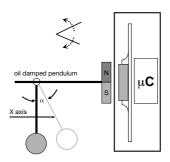
Technical data

General

Measured quantity: Tilt angle

Measuring principle:

Magnetic, one-dimensional inclination transmitter with hall sensor and oil-damped pendulum system, hermetically sealed, contact free, freely rotatable without stops.



Pendulum damping: by oil filling

Measuring input

Measuring range: -180°...179.9°

Inclination angle: Fixed adjustment -180,0° ... +179,9°

Sense of rotation: Adjustable for rotation clockwise or

counter-clockwise

Measuring output

Power supply: 9 ... 33 VDC

protection against wrong polarity

Output signal: 14 Bit binary code

Protocol: SSI

Max. clock rate: 1 MHz

Current consumption: < 100 mA

KINAX N702-SSI

Absolute inclination transmitter

Accuracy

Basic accuracy: $\pm 0.2^{\circ}$ (bei + 25 °C)

Resolution: 14 bit

Transient response: by 25° tils < 1 sec.

Influence of temperature

output current

 $(-30^{\circ}...+70^{\circ}C)$: $\pm 0.1^{\circ} / 10K (>100^{\circ})$

[-22 ... +158°F]

Installation data

Material: Housing cap: (3.2382)

Aluminium GD-AlSi10Mg coated

Housing flange: (3.2315) Aluminium AlMgSiF30

Mounting position: Perpendicular to the measurement

object

Electrical connection: Connector M12x1, 8 poles

Weight: ca. 0,3 kg [9.645 oz]

Regulations

Spurious radiation: EN 61 000-6-3 Immunity: EN 61 000-6-2

Test voltage: 500 Veff., 50 Hz, 1 Min.

Housing protection: IP 66 acc. to EN 60 529

Environmental condition

Climatic rating: Temperature -30° to + 70° C

[-22 ... +158 °F]

Relative humidity < 95%

Vibration resistance: ≤40 m/s² / 5...100 Hz

acc. EN 60068-2-6

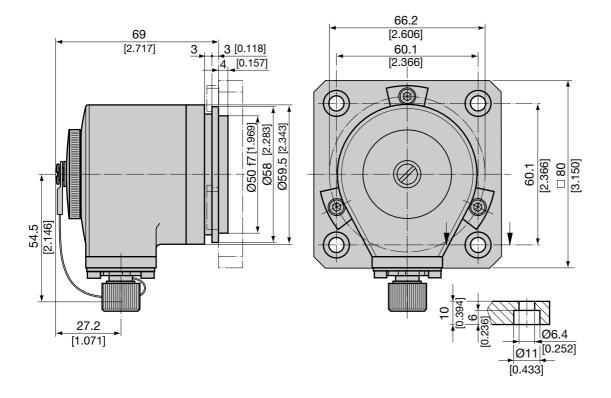
Shock resistance: 300 m/s² / 18 ms

acc. EN 60068-2-27

Transportation and

storage temperature: $-30^{\circ} \dots +70 {\circ} \text{C} [-22 \dots +158 {\circ} \text{F}]$

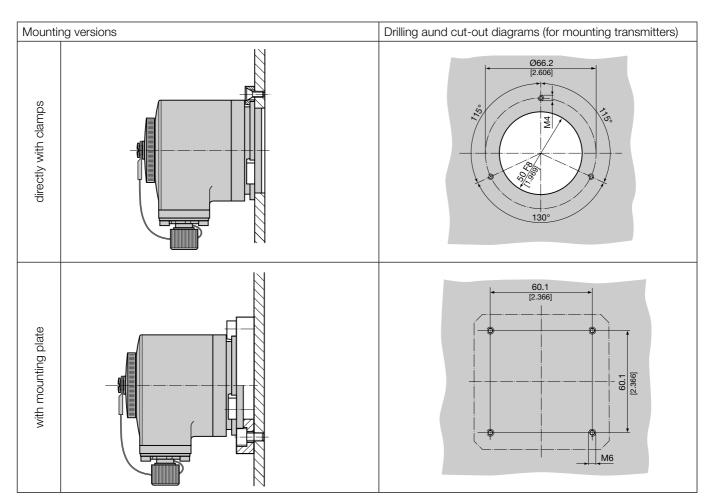
Dimensional drawings



KINAX N702-SSI Absolute inclination transmitter

Mounting

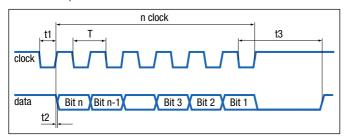
All inclination transmitter can be mounted either directly with 3 clamping brackets to the item being measured or with a mounting plate with 4 cheese head screws M6. Please take care that the installation position of the inclination transmitter is perpendicular to the gravity of the earth. The inclination transmitter are supplied standard with mounting plate but without cheese head screws M6.



Electric connections

To connect the electrical lines, the inclination transmitter has a sensor connector M12x1 / 8 poles.

Readout of positional values



Impulse times:

 $T = 1 \text{ to } 10 \ \mu\text{s} \ / \ t1 = 0.5 \text{ to } 5 \ \mu\text{s}$ $I2 = < 0.2 \ \mu\text{s} \ / \ t3 = > 12 \text{ to } 25 \ \mu\text{s}$

PIN configuration

Pin assignments: 1 = 0 V 2 = +24 Vs 3 = Clock + 4 = Clock 5 = Data + 6 = Data 7 = not used 8 = not used

KINAX N702-SSI Absolute inclination transmitter

Programming

The parameters can be made using the keypad on the device itself. The measuring range is factory set and divided symmetrically. By pressing a button the zero position can be adjusted.

In case of incorrect operation the factory settings can always be restored.



Ordering information of variants

Description	Article No.
KINAX N702-SSI	157 562

Accessories

Description	Article No.
Connector M12x1 / 8 poles	168 113
Kit mounting clamp N7xx	168 353
Mounting plate N7xx	168 379

Scope of delivery

- 1 Inclination transmitter KINAX N702-SSI (157 562)
- 1 Mounting plate with 3 clamps (168 379, 168 353)
- 1 Connector M12x1, 8 poles (168 113)
- 1 Operating instructions German, English, French (157 645)



Rely on us.

Camille Bauer AG Aargauerstrasse 7 CH-5610 Wohlen / Switzerland

Phone: +41 56 618 21 11 Fax: +41 56 618 21 21 info@camillebauer.com www.camillebauer.com